

Technical Data Data Sheet N0793, Rev. - **Green Products**

MBRB40200CT SCHOTTKY RECTIFIER

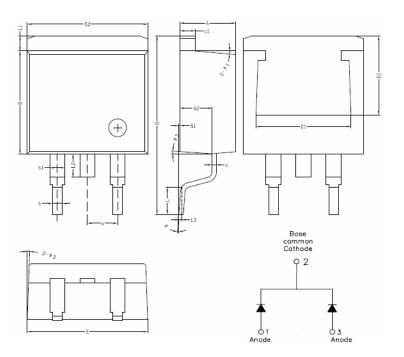
Applications:

- Switching power supply
- Converters
- Free-Wheeling diodes
- Reverse battery protection

Features:

- 150°C TJ operation
- Center tap configuration
- Low forward voltage drop
- High purity, high temperature epoxy encapsulation for enhanced mechanical strength and moisture resistance
- High frequency operation
- Guard ring for enhanced ruggedness and long term reliability
- This is a Pb Free Device
- All SMC parts are traceable to the wafer lot
- Additional testing can be offered upon request

Mechanical Dimensions (In Inches / mm):

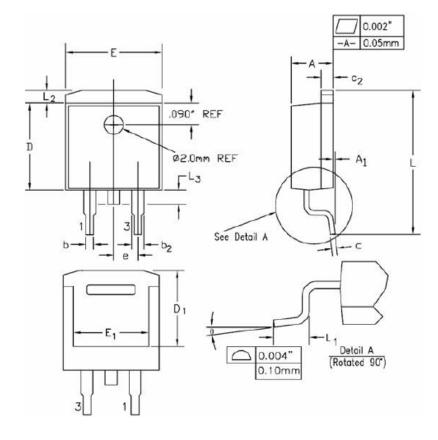


Symbol	Dimensions in				
_		millimeters	S		
	Min.	Typical	Max.		
Α	4.55	4.70	4.85		
A1	0	0.10	0.25		
A2	2.59	2.69	2.89		
b	0.71	0.81	0.96		
b1		1.27			
С	0.36	0.38	0.61		
c1	1.17	1.27	1.37		
D	8.55	8.70	8.85		
D1	6.40				
E	10.01	10.16	10.31		
E1	7.6				
E2	9.98	10.08	10.18		
е		2.54			
Н	14.6	15.1	15.6		
L	2.00	2.30	2.70		
L1	1.17	1.27	1.40		
L2			2.20		
L3		0.25BSC			
е	0	-	8°		
e1		5°			
e2		4 °			
e3		4°			

OPTION 1(HD)



Technical Data Data Sheet N0793, Rev. - **Green Products**



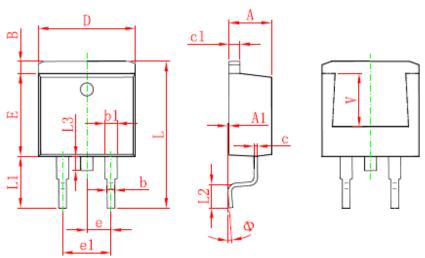
SYMBOL	MILLIMETERS		
STMDUL	MIN.	MAX.	
A	4.32	4.57	
A ₁	0	0.25	
b	0.71	0.91	
b2	1.15	1.40	
с	0.46	0.61	
C2	1.22	1.40	
D	8.89	9.40	
D1	8.01	8.23	
E	10.04	10.28	
E1	7.88	8.08	
е	2.54	BSC.	
L	14.73	15.75	
L1	2.29	2.79	
L2	1.15	1.39	
L3 0	1.27	1.77	
θ	0°	8°	

OPTION 2(MX)



Green Products

Technical Data Data Sheet N0793, Rev. -



Symbol	Dimensions	In Millimeters	Dimensions In Inches		
Symbol	Min.	Max.	Min.	Max.	
A	4.470	4.670	0.176	0.184	
A1	0.000	0.150	0.000	0.006	
В	1.120	1.420	0.044	0.056	
b	0.710	0.910	0.028	0.036	
b1	1.170	1.370	0.046	0.054	
с	0.310	0.530	0.012	0.021	
c1	1.170	1.370	0.046	0.054	
D	10.010	10.310	0.394	0.406	
E	8.500	8.900	0.335	0.350	
e	2.540	0 TYP. 0.100 TYP.		TYP.	
e1	4.980	5.180	0.196	0.204	
L	14.940	15.500	0.588	0.610	
L1	4.950	5.450	0.195	0.215	
L2	2.340	2.740	0.092	0.108	
L3	1.300	1.700	0.051	0.067	
Φ	0°	8°	0°	8°	
V	5.600	REF.	F. 0.220 REF.		

OPTION 3(CJ)

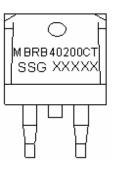
 $D^2 PAK$



Green Products

Technical Data Data Sheet N0793, Rev. -

Marking Diagram:



Where XXXXX is YYWWL

L = Lot Number	$\begin{array}{rcl} 200 & = R \\ CT & = C \\ SSG & = S \\ YY & = Y \\ WW & = V \end{array}$	orward Current (40A) everse Voltage (200V) onfiguration SG 'ear Veek .ot Number
----------------	---	---

Cautions: Molding resin Epoxy resin UL:94V-0

Ordering Information:

Device	Package	Shipping
MBRB40200CT	D ² PAK	800pag / rool
WIDR D40200C I	(Pb-Free)	800pcs / reel

For information on tape and reel specifications, including part orientation and tape sizes, please refer to our Tape and Reel Packaging Specification.

Maximum Ratings:

Characteristics	Symbol	Condition	Max.	Units
Peak Inverse Voltage	V _{RWM}	-	200	V
Max. Average Forward	I _{F(AV)}	50% duty cycle @T _C =110°C, rectangular wave form	20(per leg) 40(Per device)	A
Max. Peak One Cycle Non- Repetitive Surge Current (per leg)	I _{FSM}	8.3 ms, half Sine pulse	396	А

• Weiqi Street, Airport Development Zone, Jiangning District, Nanjing, China 211113 🗏 (86) 25-87123907 • • FAX (86) 25-87123900 • World Wide Web Site - http://www.sangdest.com.cn • E-Mail Address - sales@ sangdest.com.cn •



Technical Data Data Sheet N0793, Rev. -

Green Products

Electrical Characteristics:

Characteristics	Symbol	Condition	Max.	Units
Max. Forward Voltage Drop	V _{F1}	@ 20A, Pulse, T _J = 25 °C	0.90	V
(per leg)*	V_{F2}	@ 20 A, Pulse, T _J = 125 °C	0.80	V
Max. Reverse Current at DC	I _{R1}	$@V_R = rated V_R$	1.0	mA
condition (per leg)		T _J = 25 °C		
Max. Reverse Current (per	I _{R2}	$@V_{R} = rated V_{R}$	11.0	mA
leg)*		T _J = 125 °C		
Max. Junction Capacitance	Ст	@V _R = 5V, T _C = 25 °C	450	pF
(per leg)		f _{SIG} = 1MHz		
Typical Series Inductance	Ls	Measured lead to lead 5 mm from	8.0	nH
(per leg)		package body		
Max. Voltage Rate of Change	dv/dt	-	10,000	V/µs

* Pulse Width < 300µs, Duty Cycle <2%

Thermal-Mechanical Specifications:

Characteristics	Symbol	Condition	Specification	Units
Max. Junction Temperature	TJ	-	-55 to +150	°C
Max. Storage Temperature	T _{stg}	-	-55 to +150	°C
Maximum Thermal Resistance Junction to Case (per leg)	R _{θJC}	DC operation	2.0	°C/W
Approximate Weight	wt	-	1.85	g
Case Style		D2PAK		

Weiqi Street, Airport Development Zone, Jiangning District, Nanjing, China 211113 [86) 25-87123907 •
FAX (86) 25-87123900 • World Wide Web Site - http://www.sangdest.com.cn • E-Mail Address - sales@ sangdest.com.cn •



Technical Data Data Sheet N0793, Rev. - **Green Products**

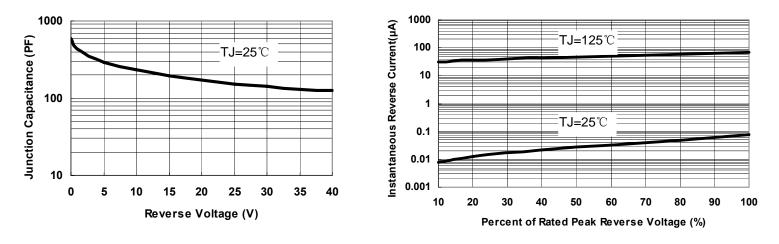


Fig.1-Typical Junction Capacitance

Fig.2-Typical Reverse Characteristics

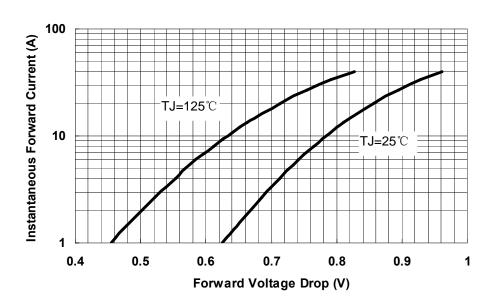


Fig.3-Typical Instantaneous Forward Voltage Characteristics

Weiqi Street, Airport Development Zone, Jiangning District, Nanjing, China 211113 (86) 25-87123907 •
FAX (86) 25-87123900 • World Wide Web Site - http://www.sangdest.com.cn • E-Mail Address - sales@ sangdest.com.cn •



Technical Data Data Sheet N0793, Rev. -

Green Products

DISCLAIMER:

1- The information given herein, including the specifications and dimensions, is subject to change without prior notice to improve product characteristics. Before ordering, purchasers are advised to contact the SMC - Sangdest Microelectronics (Nanjing) Co., Ltd sales department for the latest version of the datasheet(s).

2- In cases where extremely high reliability is required (such as use in nuclear power control, aerospace and aviation, traffic equipment, medical equipment, and safety equipment), safety should be ensured by using semiconductor devices that feature assured safety or by means of users' fail-safe precautions or other arrangement.

3- In no event shall SMC - Sangdest Microelectronics (Nanjing) Co., Ltd be liable for any damages that may result from an accident or any other cause during operation of the user's units according to the datasheet(s). SMC - Sangdest Microelectronics (Nanjing) Co., Ltd assumes no responsibility for any intellectual property claims or any other problems that may result from applications of information, products or circuits described in the datasheets.

4- In no event shall SMC - Sangdest Microelectronics (Nanjing) Co., Ltd be liable for any failure in a semiconductor device or any secondary damage resulting from use at a value exceeding the absolute maximum rating.

5- No license is granted by the datasheet(s) under any patents or other rights of any third party or SMC - Sangdest Microelectronics (Nanjing) Co., Ltd.

6- The datasheet(s) may not be reproduced or duplicated, in any form, in whole or part, without the expressed written permission of SMC - Sangdest Microelectronics (Nanjing) Co., Ltd.

7- The products (technologies) described in the datasheet(s) are not to be provided to any party whose purpose in their application will hinder maintenance of international peace and safety nor are they to be applied to that purpose by their direct purchasers or any third party. When exporting these products (technologies), the necessary procedures are to be taken in accordance with related laws and regulations.

Weiqi Street, Airport Development Zone, Jiangning District, Nanjing, China 211113 [(86) 25-87123907 •
FAX (86) 25-87123900 • World Wide Web Site - http://www.sangdest.com.cn • E-Mail Address - sales@ sangdest.com.cn •