

**Green Products** 

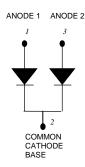
### **MBR120150WT SCHOTTKY RECTIFIER**

#### **Applications:**

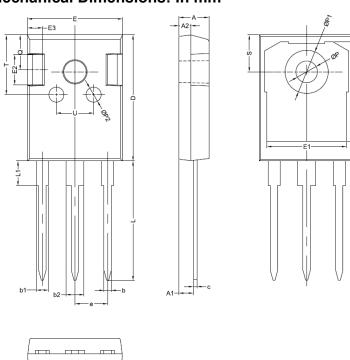
- Switching power supply
- Converters
- Free-Wheeling diodes
- Reverse battery protection
- Center tap configuration

#### Features:

- 175°C T<sub>J</sub> operation
- Low forward voltage drop
- High purity, high temperature epoxy encapsulation for enhanced mechanical strength and moisture resistance
- High frequency operation
- . Guard ring for enhanced ruggedness and long term reliability
- This is a Pb Free Device
- All SMC parts are traceable to the wafer lot
- Additional testing can be offered upon request



#### **Mechanical Dimensions: In mm**



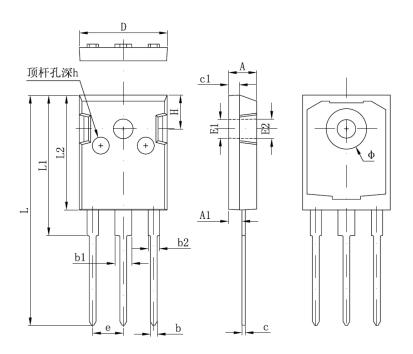
SYMBOL	MIN.	TYP.	MAX.
Α	4.80	5.00	5.20
A1	2.21	2.41	2.61
A2	1.90	2.00	2.10
b	1.10	1.20	1.35
b1		2.00	
b2		3.00	
С	0.55	0.60	0.75
D	20.80	21.00	21.20
D1		16.55	
D2		1.20	
Ш	15.60	15.80	16.00
E1		13.30	
E2		5.00	
E3		2.50	
е		5.44	
Ш	19.42	19.92	20.42
L1		4.13	
Р	3.50	3.60	3.70
P1			7.40
P2		2.50	
Q		5.80	
Q S	6.05	6.15	6.25
Ť		10.00	
U		6.20	

#### **OPTION 1(HD)**

- China Germany Korea Singapore United States
  - http://www.smc-diodes.com sales@ smc-diodes.com •



Green Products



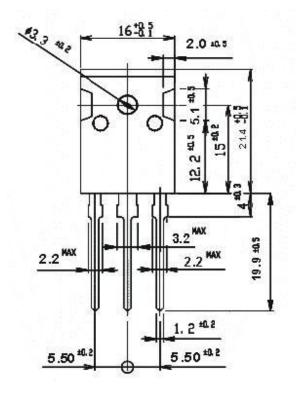
Symbol	Dimensions	In Millimeters	Dimensions In Inches		
	Min	Max	Min	Max	
Α	4.850	5.150	0.191	0.200	
A1	2.200	2.600	0.087	0.102	
b	1.000	1.400	0.039	0.055	
b1	2.800	3.200	0.110	0.126	
b2	1.800	2.200	0.071	0.087	
С	0.500	0.700	0.020	0.028	
c1	1.900	2.100	0.075	0.083	
D	15.450	15.750	0.608	0.620	
E1	3.500 REF		0.138 REF		
E2	3.600 REF		0.142 REF		
L	40.900	41.300	1.610	1.626	
L1	24.800	25.100	0.976	0.988	
L2	20.300	20.600	0.799	0.811	
Φ	7.100	7.300	0.280	0.287	
е	5.450 TYP		0.215 TYP		
Н	5.980 REF		0.235 REF		
h	0.000	0.300	0.000	0.012	

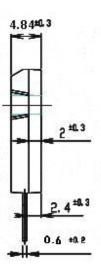
# **OPTION 2(CJ)**

<sup>•</sup> China - Germany - Korea - Singapore - United States • • http://www.smc-diodes.com - sales@ smc-diodes.com •



Green Products






**OPTION 3(SR)** 

**TO-247AD** 



**Green Products** 

#### **Marking Diagram:**



Epoxy resin UL:94V-0

Cautions: Molding resin

#### Where XXXXX is YYWWL

MBR = Device Type

= Forward Current (120A) 120 = Reverse Voltage (150V) 150

WT = Configuration

SSG = SSG = Year YY WW = Week = Lot Number

# **Ordering Information:**

Device	Package	Shipping
MBR120150WT	TO-247AD (Pb-Free)	30pcs/ tube

For information on tape and reel specifications, including part orientation and tape sizes, please refer to our Tape and Reel Packaging Specification.

### **Maximum Ratings:**

Characteristics	Symbol	Condition	Max.	Units
Peak Repetitive Reverse Voltage Working Peak Reverse Voltage DC Blocking Voltage	$egin{array}{c} egin{array}{c} \egin{array}{c} \egin{array}{c} \egin{array}{c} \egin{array}$	-	150	V
Average Rectified Forward Current (per device)	I <sub>F(AV)</sub>	50% duty cycle @T <sub>C</sub> =150°C, rectangular wave form	120	А
Peak One Cycle Non-Repetitive Surge Current(per leg)	I <sub>FSM</sub>	8.3 ms, half Sine pulse	860	А

<sup>•</sup> http://www.smc-diodes.com - sales@ smc-diodes.com •



Green Products

#### **Electrical Characteristics:**

Characteristics	Symbol	Condition	Тур.	Max.	Units
Forward Voltage Drop(per	$V_{F1}$	@ 60A, Pulse, T <sub>J</sub> = 25 °C	0.84	0.95	V
leg)*	$V_{F2}$	@ 60A, Pulse, T <sub>J</sub> = 125 °C	0.75	0.80	V
Reverse Current (per leg) *	I <sub>R1</sub>	@V <sub>R</sub> = rated V <sub>R</sub>	0.007	2	mA
		T <sub>J</sub> = 25 °C			
	I <sub>R2</sub>	$@V_R = rated V_R$	0.4	25.0	mA
		T <sub>J</sub> = 125 °C			
Junction Capacitance	Ст	$@V_R = 5V, T_C = 25  ^{\circ}C$	900	1600	рF
(per leg)		f <sub>SIG</sub> = 1MHz			
Voltage Rate of Change	dv/dt	-	-	10,000	V/μs

<sup>\*</sup> Pulse Width < 300µs, Duty Cycle <2%

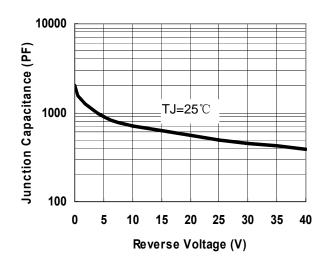
## **Thermal-Mechanical Specifications:**

Characteristics	Symbol	Condition	Specification	Units
Junction Temperature	TJ	-	-55 to +175	°C
Storage Temperature	T <sub>stg</sub>	-	-55 to +150	°C
Typical Thermal Resistance Junction to Case	R <sub>thJC</sub>	DC operation	0.4	°C/W
Approximate Weight	wt	-	6.7	g
Case Style		TO-247AD		

<sup>•</sup> http://www.smc-diodes.com - sales@ smc-diodes.com •



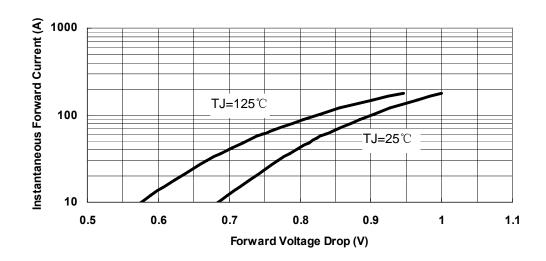
Green Products



ц А) Instantaneous Reverse Current ( 100 TJ=125℃ 10 1 TJ=25℃ 0.1 90 105 120 135 150 Percent of Rated Peak Reverse Voltage (%)

Fig.1-Typical Junction Capacitance

Fig.2-Typical Reverse Characteristics



1000

Fig.3-Typical Instantaneous Forward Voltage Characteristics

<sup>•</sup> http://www.smc-diodes.com - sales@ smc-diodes.com •





**Green Products** 

#### DISCLAIMER:

- 1- The information given herein, including the specifications and dimensions, is subject to change without prior notice to improve product characteristics. Before ordering, purchasers are advised to contact the SMC Sangdest Microelectronics (Nanjing) Co., Ltd sales department for the latest version of the datasheet(s).
- 2- In cases where extremely high reliability is required (such as use in nuclear power control, aerospace and aviation, traffic equipment, medical equipment, and safety equipment), safety should be ensured by using semiconductor devices that feature assured safety or by means of users' fail-safe precautions or other arrangement.
- 3- In no event shall SMC Sangdest Microelectronics (Nanjing) Co., Ltd be liable for any damages that may result from an accident or any other cause during operation of the user's units according to the datasheet(s). SMC Sangdest Microelectronics (Nanjing) Co., Ltd assumes no responsibility for any intellectual property claims or any other problems that may result from applications of information, products or circuits described in the datasheets.
- 4- In no event shall SMC Sangdest Microelectronics (Nanjing) Co., Ltd be liable for any failure in a semiconductor device or any secondary damage resulting from use at a value exceeding the absolute maximum rating.
- 5- No license is granted by the datasheet(s) under any patents or other rights of any third party or SMC Sangdest Microelectronics (Nanjing) Co., Ltd.
- 6- The datasheet(s) may not be reproduced or duplicated, in any form, in whole or part, without the expressed written permission of SMC Sangdest Microelectronics (Naniing) Co., Ltd.
- 7- The products (technologies) described in the datasheet(s) are not to be provided to any party whose purpose in their application will hinder maintenance of international peace and safety nor are they to be applied to that purpose by their direct purchasers or any third party. When exporting these products (technologies), the necessary procedures are to be taken in accordance with related laws and regulations..